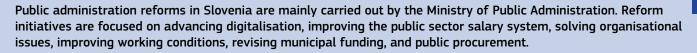
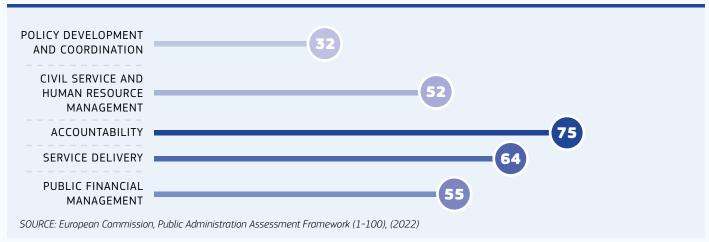


## STRATEGIC FRAMEWORK



For more information, please see EUPACK Country briefs, https://europa.eu/!NpmyVF

#### **OVERALL PERFORMANCE**



## STRUCTURES AND ORGANISATION



34,965

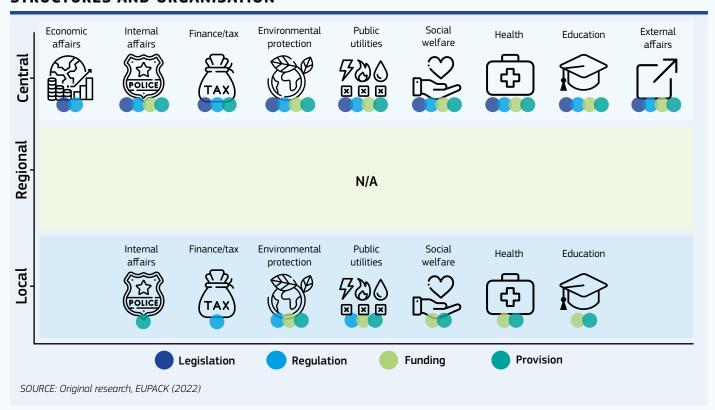
Maximum

SOURCE: The Council of European Municipalities and Regions (CEMR), (2021) SOURCE: The Council of European Municipalities and Regions (CEMR), (2021)

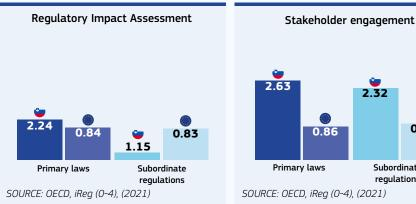
31

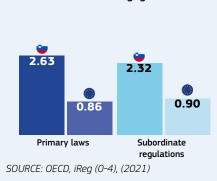
Minimum

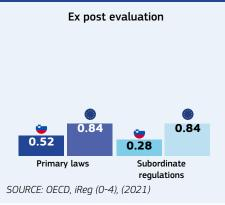
#### STRUCTURES AND ORGANISATION

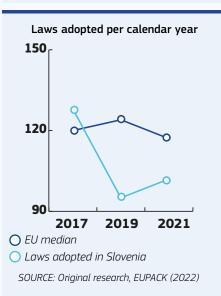


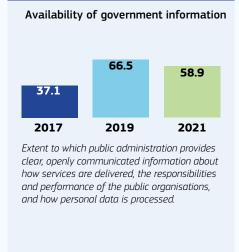
## POLICYMAKING AND IMPLEMENTATION









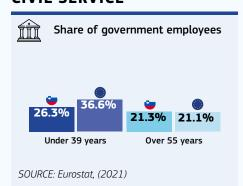


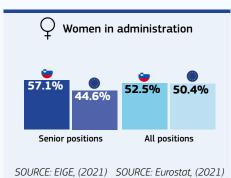
SOURCE: European Commission, eGovernment Benchmark (0-100), (2017, 2019 and 2021)

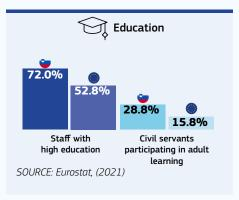


EU median

#### **CIVIL SERVICE**

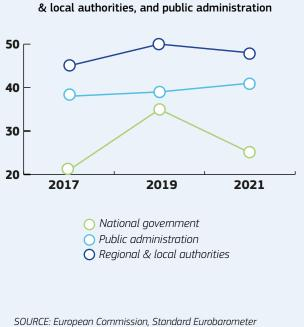






#### TRUST IN GOVERNMENT

# Tendency to trust national government, regional



= EU average

## **SERVICE DELIVERY AND DIGITALISATION**

